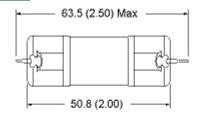
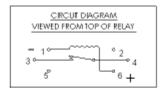


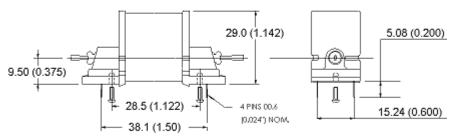


No Load Switching

RoHS Compliant, date code 0701 and later









FEATURES

- RF efficient design offers high power handling in a small package
- High voltage solder connections provide additional external isolation from PC boards
- Mechanical life of 100 million operations is ideal for high speed, long life RF switching
- Vacuum dielectric offers low stable contact resistance

PRODUCT SPECIFICATIONS			
Contact & Relay Ratings	Units	GR6JNB218	
Contact Form		В	
Contact Arrangement		SPST-NC	
Voltage Ratings			
Between Contacts	kV Peak	8	
Contacts to Coil	kV Peak	8	
Current Carry , Max.			
@ DC	Amps	8	
@ 30 Mhz	Amps	6	
Contact Resistance	Ohms	0.050	
Capacitance			
Across Open Contacts	pF	0.6	
Closed Contacts to Ground	pF	2.5	
Initial Insulation Resistance	GigaOhms	10	
Operate Time*	ms	3	
Release Time*	ms	2	
Mechanical Life	cycles	100 million	
Weight, Nominal	g (oz)	24 (0.85)	
Vibration, Operating, Sine(10-500 Hz Peak)	G's	10	
Shock, Operating, 1/2 Sine 11ms (Peak)	G's	100	
Temperature Range			
Operating	°C	-40 to +85	
Storage	°C	-55 to +125	

COIL RATINGS			
	Units	GR6JNB218	
Volts, Nominal	Vdc	12	
Voltage, Max.	Vdc	15	
Pickup, Max.	Vdc	8	
Dropout, Max.	Vdc	2	
Coil Resistance	Ohms	380	

*Operate and release times are with external diode suppression, @ 25°C.

For more information, refer to Relay User Instructions

09/16/11